

BD Horizon RealBlue[™] 545 Reagents

Enhance your data and move to higher parameter with confidence

Excited by the 488 nm blue laser and offer minimal cross-laser excitation off the 561 nm yellow-green laser

BD Horizon RealBlue[®] 545 (RB545) Reagents are part of a comprehensive family of laser-specific reagents. The RB545 fluorochrome was specially designed to produce less spillover, which improves resolution and enables high-parameter experiments for spectral flow instruments.

RB545 reagents are well suited for high-expression surface and intracellular markers, can be used together with FITC and easily integrated into existing spectral flow cytometer panels.

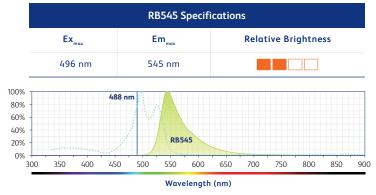


Figure 1. Excitation and emission spectra of the RB545 fluorochrome.



Comparable brightness and greater resolution relative to FITC

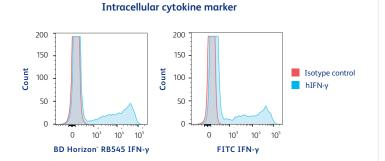


Figure 2. High-expression intracellular markers can be resolved comparably with FITC and BD Horizon" RB545 Reagents.

PBMCs were stimulated with PMA and ionomycin in the presence of BD GolgiStop[®] Protein Transport Inhibitor for 5 hours and then stained with either BD Horizon[®] RB545 Reagents or FITC IFN-γ (B27) and matched isotype controls. Samples were acquired on a BD FACSymphony[®] A5 SE Cell Analyser.

Stable performance with lot-to-lot consistency

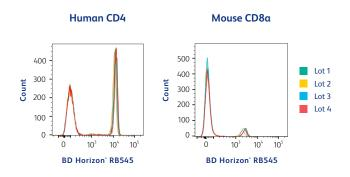


Figure 3. RB545 lot-to-lot consistency is demonstrated across specificities.

Human whole blood was stained with human CD4 (SK3) RB545, followed by lysis with BD FACS⁻⁻ Lysing Solution using four different batches of reagent. Mouse splenocytes were stained with mouse CD8a (53-6.7) RB545 using four different batches of reagent. All specificities were run on a BD FACSymphony⁻⁻ A5 SE Cell Analyser.

RB545 reagents can be used together with FITC to expand parameters in spectral flow cytometry

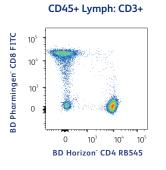


Figure 4. RB545 and FITC used together in a multicolour TBNK panel.

Human whole blood was stained with eight dyes and lysed with BD FACS[°] Lysing Solution. Samples were then acquired on a BD FACSymphony[°] A5 SE Cell Analyser and spectrally unmixed using FlowJo[°] Software.

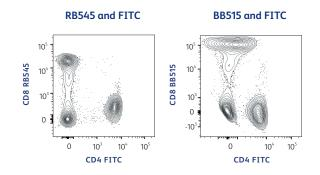


Figure 5. Using RB545 with FITC or the BD Horizon Brilliant⁻ Blue 515 (BB515) Reagent is a superior alternative to using FITC with BB515.

Human PBMCs were stained with two sets of fluorochromes, moderately similar RB545 and FITC, and highly similar BB515 and FITC. RB545 with FITC provides better population resolution compared to FITC with BB515. Samples were acquired on the BD FACSymphony" A5 SE Cell Analyser and spectrally unmixed with FlowJo" Software.



To request a sample or place an order, visit **bdbiosciences.com/real** or contact your local BD sales representative.

BD flow cytometers are Class 1 Laser Products. For Research Use Only. Not for use in diagnostic or therapeutic procedures.

Becton Dickinson Pty Ltd, Australia, Toll free: 1800 656 100 Becton Dickinson Limited, New Zealand, Toll Free: 0800 572 468

bdbiosciences.com/en-anz

🍪 BD

BD, the BD Logo, BD FACSLyse, BD FACSymphony, BD Horizon Brilliant, BD Horizon RealBlue, FACS, FlowJo, GolgiStop and Horizon are trademarks of Becton, Dickinson and Company or its affiliates. All other trademarks are the property of their respective owners. © 2023 BD. All rights reserved. BD-87099